Data to Insight is the sector-led service for local authority children's data professionals, working with support from the ADCS, DLUHC, DfE and Ofsted to help make better use of data.



Children's services Analysis Tool (ChAT)

Based on Ofsted's ILACS Annex A dataset (2020) / Inspection Report

Middlesbrough

09 April 2024

Last 6

months

26%

2022-23 (published)

SNs

8%

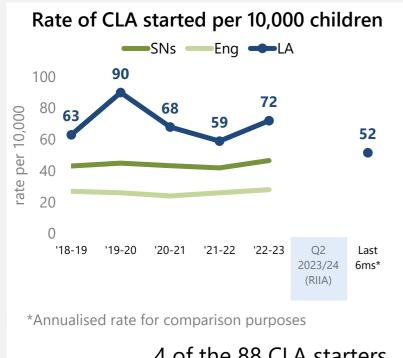
Eng

12%

Children Looked After (CLA) started and ceased in the last 6 months

from 10/10/2023 09/04/2024

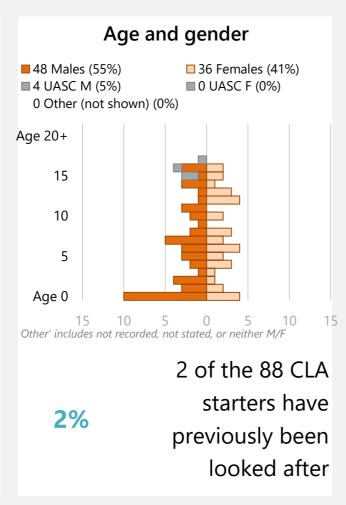
88 CLA started in the last 6 months

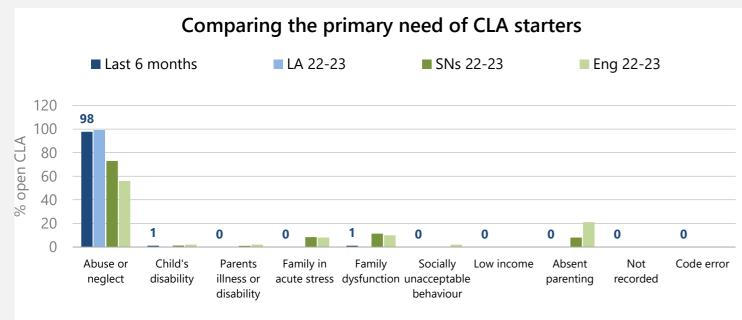


5%

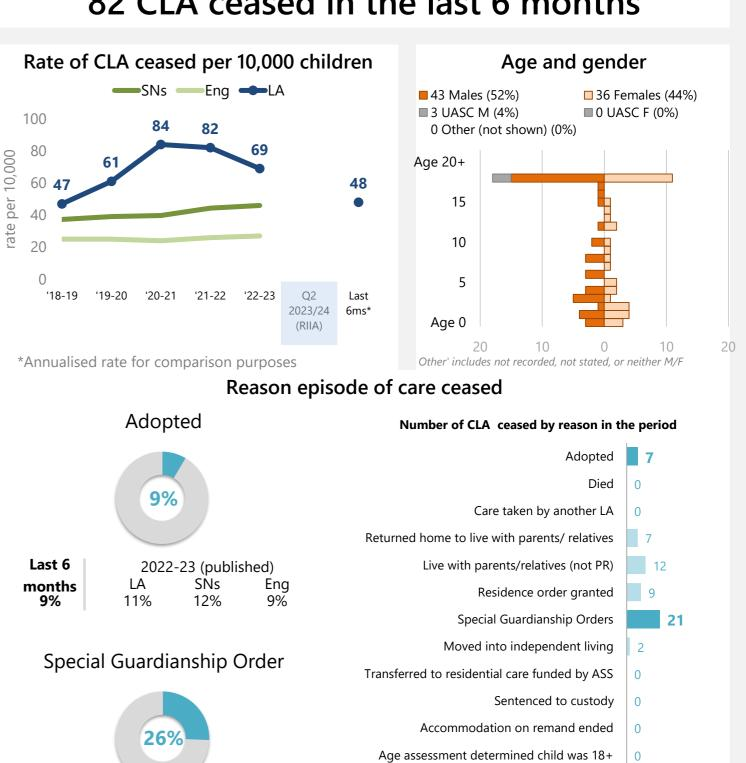
#REF!

4 of the 88 CLA starters were unaccompanied asylum seeking children (UASC)





82 CLA ceased in the last 6 months



Child moved abroad

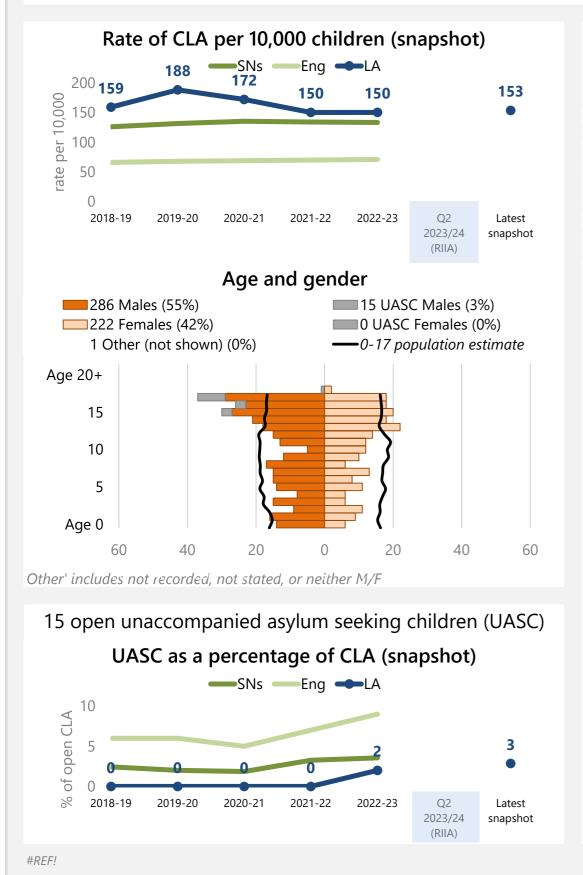
Any other reason

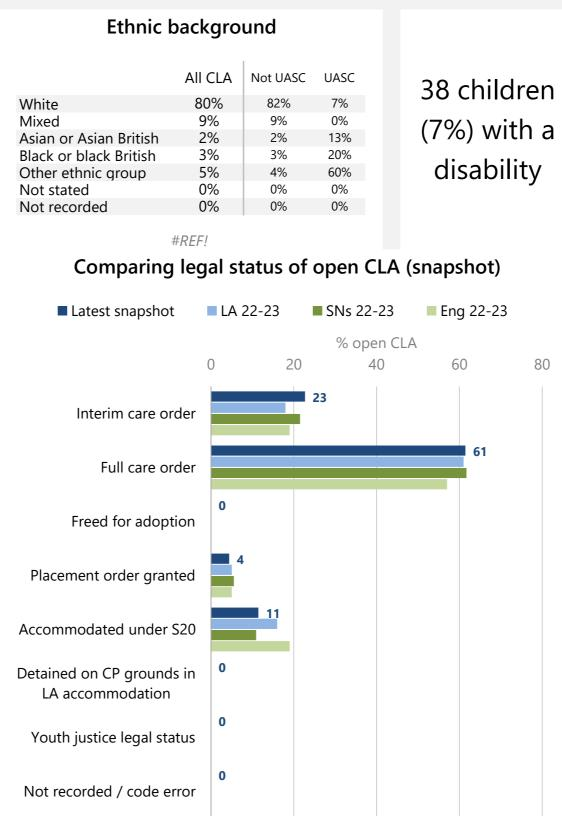
Not recorded / Error

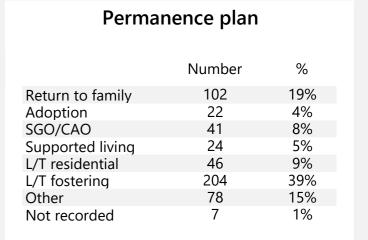
Children Looked After (CLA) with an open episode of care

Snapshot 09/04/2024

524 Children Looked After (CLA) with an open episode of care

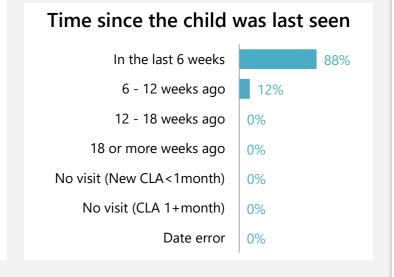






Time since latest review

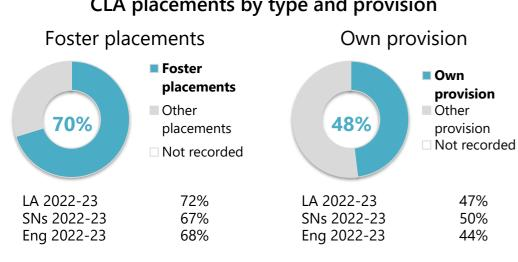




Children Looked After (CLA) placements

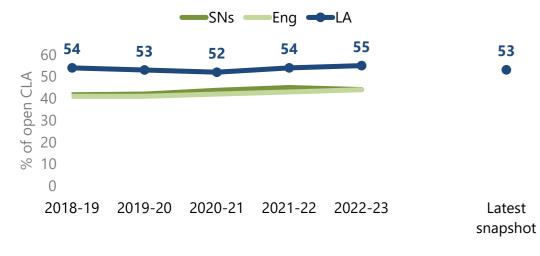
Snapshot 09/04/2024

CLA placements by type and provision

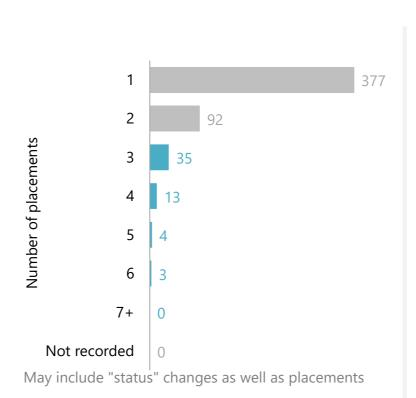


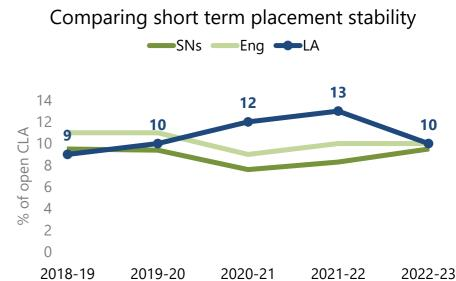
Placement type (open CLA)	Own LA	Private	Other	Total
Foster placement	223	110	35	368
Placed for adoption	2	0	3	5
Placed with parents	0	0	49	49
Independent living	0	4	0	4
Residential employment	0	0	0	0
Residential accommodation	9	20	0	29
Secure Children's Homes	0	0	0	0
Children's Homes	18	47	0	65
Residential Care Home	0	0	0	0
NHS/Health Trust	0	0	0	0
Family Centre	0	0	1	1
Young Offender Institution	0	0	2	2
Residential school	0	0	0	0
Other placements	0	1	0	1
Temporary placement	0	0	0	0
Total placements	252	182	90	524

CLA placements out of borough



Number of placements in the last 12 months

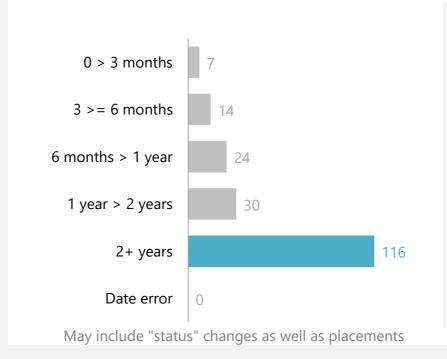


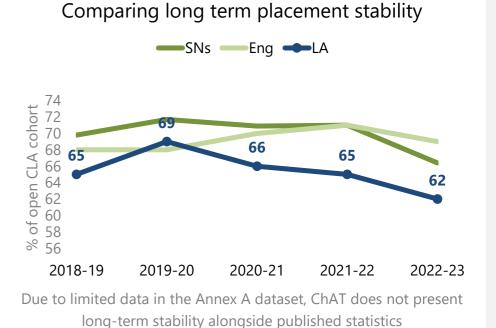


Due to limited data in the Annex A dataset, ChAT does not present short-term stability alongside published statistics

Duration of placements

Duration of latest placement for each current CLA aged under 16 who have been looked after for 2½ years or more



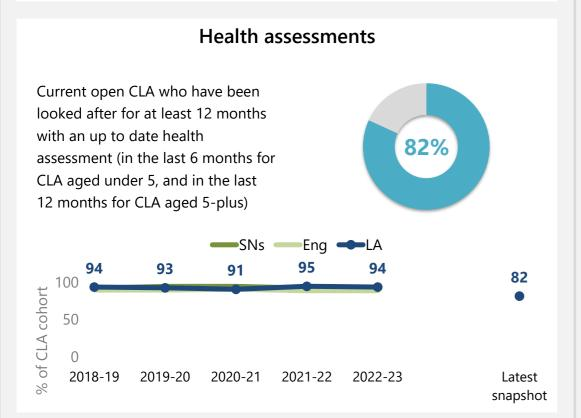


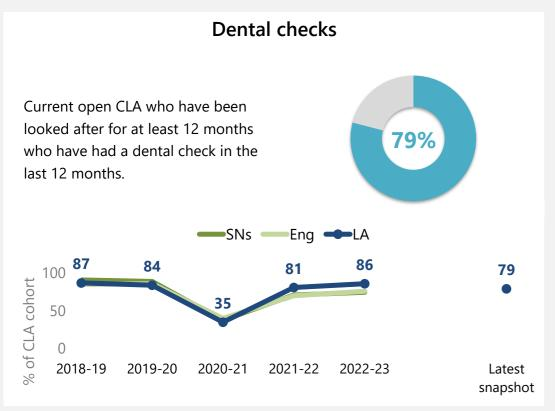
Children Looked After (CLA) health and missing/absent from placement

Snapshot 09/04/2024

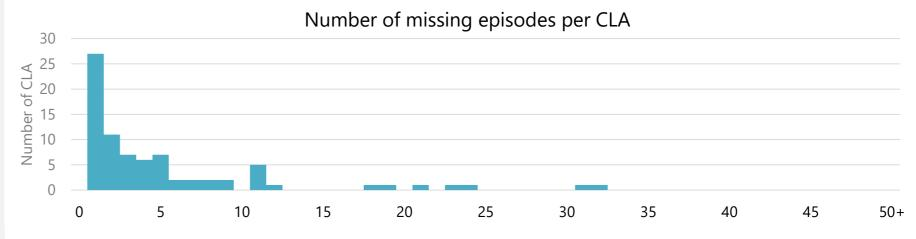
Health

363 current open CLA looked after for at least 12 months





Missing from placement

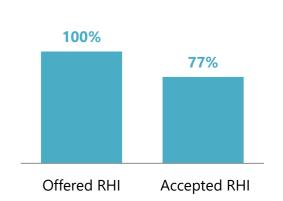


79 of 606 looked after children had a missing incident in the last 12 months

	Latest data	LA 22-23	SNs 22-23	Eng 22-23
Number of all CLA with a missing incident	79 of 606	79		
Percentage of all CLA with a missing incident	13%	11%	12%	11%
Total number of missing incidents for all CLA	424	596		
Average number of incidents per CLA who went missing	5.4	7.5	6.8	6.4

Missing incidents - return home interviews

	Latest data	
Missing children offered return interview	79 of 79	###
Missing children not offered return interview	0 of 79	0%
Missing children return interview offer not recorded	0 of 79	0%
Missing children where return interview was n/a	0 of 79	0%
	Latest data	
Missing children accepted return interview	61 of 79	77%
Missing children not accepted return interview	17 of 79	22%
Missing children return interview acceptance not recorded	1 of 79	1%



Absent from placement

2 of 606 looked after children had an absent incident in the last 12 months

	Latest data	LA 22-23	SNs 22-23	Eng 22-23
Number of all CLA with an absent incident	2 of 606	0		
Percentage of all CLA with an absent incident	0%	0%	1%	2%
Total number of absent incidents for all CLA	10	0		
Average number of incidents per CLA who were absent	5.0	0.0	1.0	4.0

Care leavers eligibility, PA allocation and pathway plans

Snapshot 09/04/2024

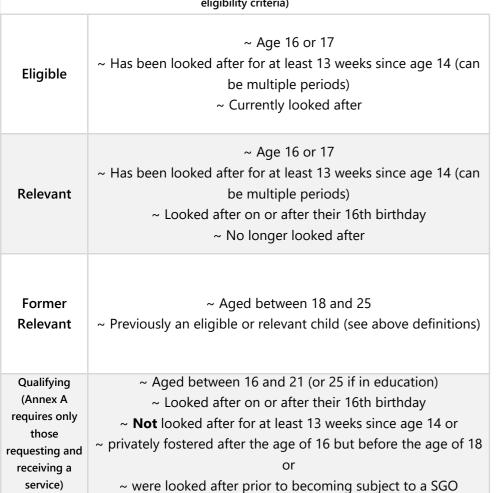
462 care leavers who have reached the threshold for receiving leaving care services

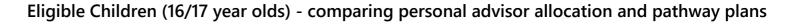
Care leavers by age and eligibility

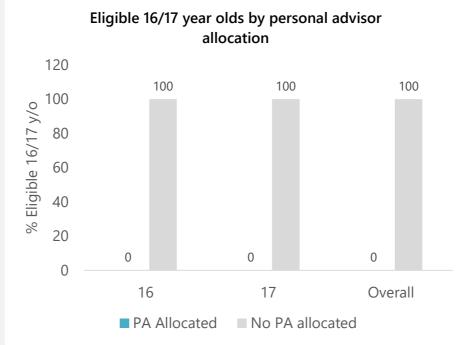
(where highlighted, please check eligibility/age criteria)

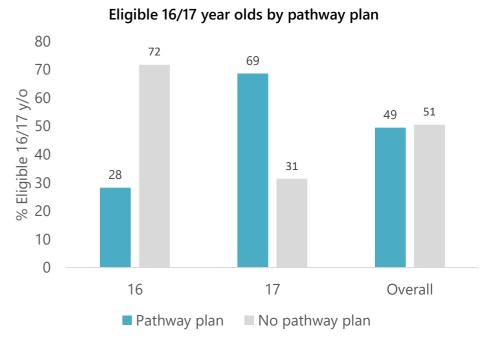
	Eligible	Relevant	Former Relevant	Qualifying	Other	Total
16	46	0	0	1	0	47
17	51	5	1	2	0	59
18	0	0	66	2	0	68
19	0	0	61	2	0	63
20	0	0	63	0	0	63
21	0	0	40	0	0	40
22	0	0	38	0	0	38
23	0	0	36	0	0	36
24	0	0	48	0	0	48
Other	0	0	0	0	0	0
Total	97	5	353	7	0	462

Care leaver eligibility summary (please refer to DfE guidance for full eligibility criteria)

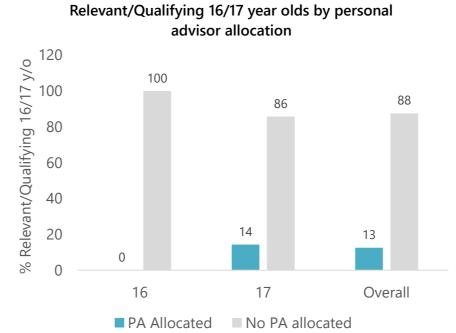


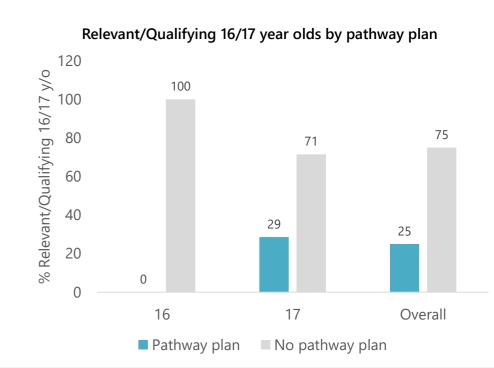






Relevant and Qualifying Children (16/17 year olds) - comparing personal advisor allocation and pathway plans



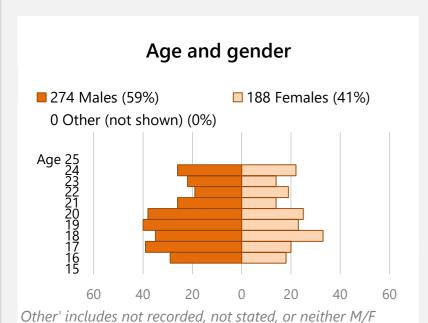


Overall

Snapshot 09/04/2024

■ UASC ■ Not UASC

Care leavers demographics and UASC



#REF!

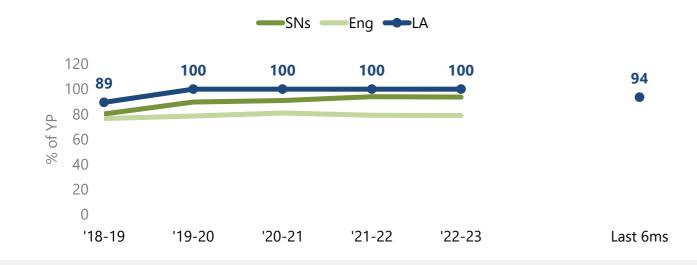
Ethnic background

White	77%
Mixed	6%
Asian or Asian British	5%
Black or black British	6%
Other ethnic group	5%
Not stated	0%
Not recorded	0%
#REF!	

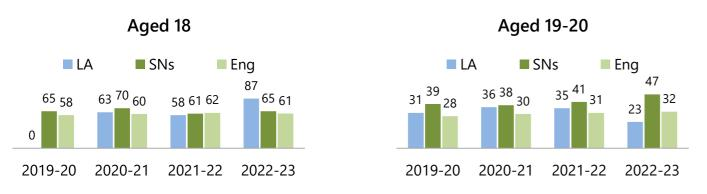
48 (10%) care leavers with a disability

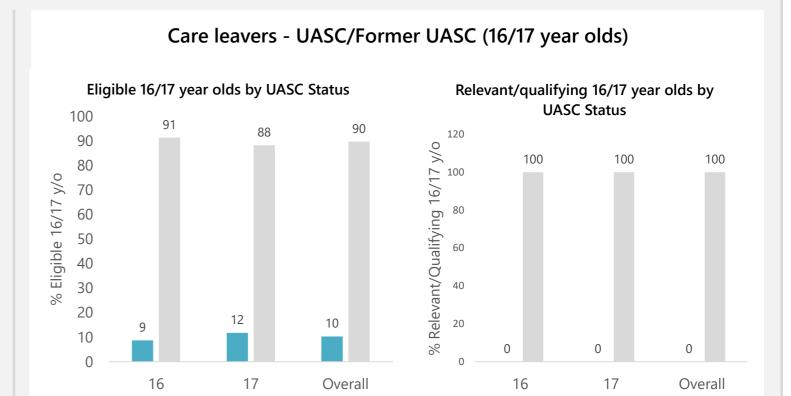
Remained in care until aged 18

YP who ceased to be looked after aged 16-plus who were looked after until their 18th birthday

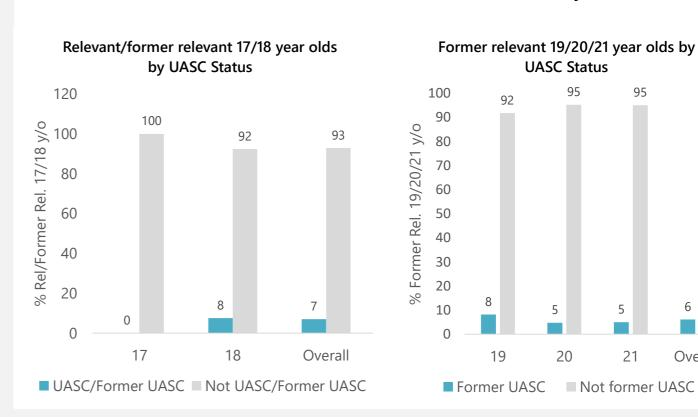


Remain with former foster carer



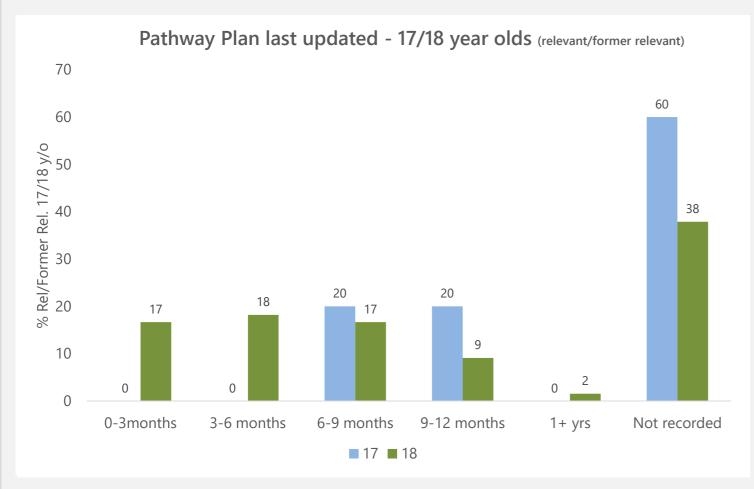


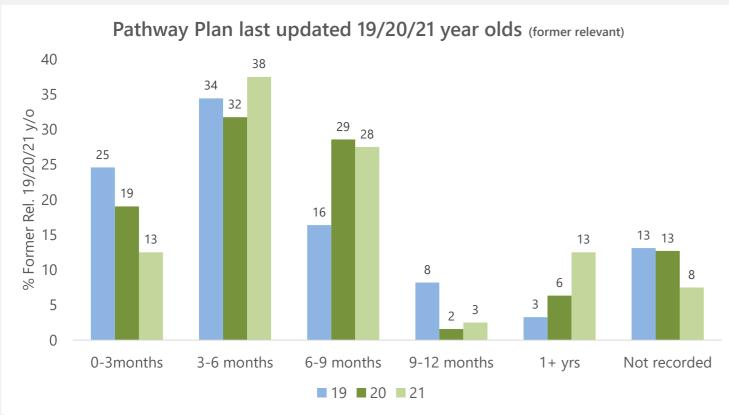
Care leavers - UASC/Former UASC (17/18 & 19/20/21 year olds)



■ UASC ■ Not UASC

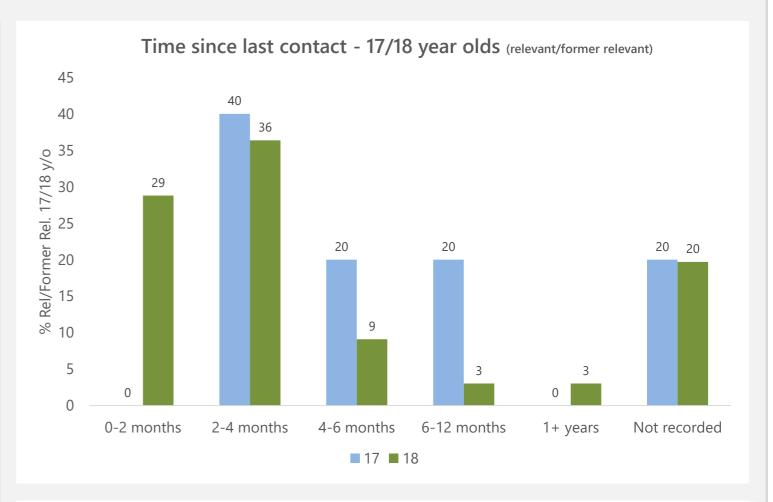
Care leavers pathway plan and contact timescales

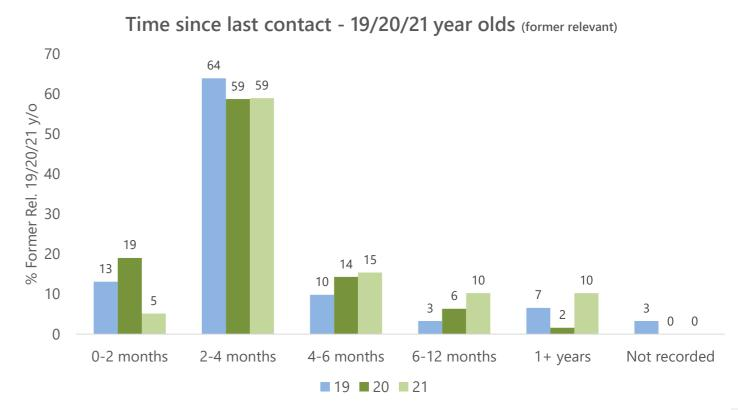




#REF!

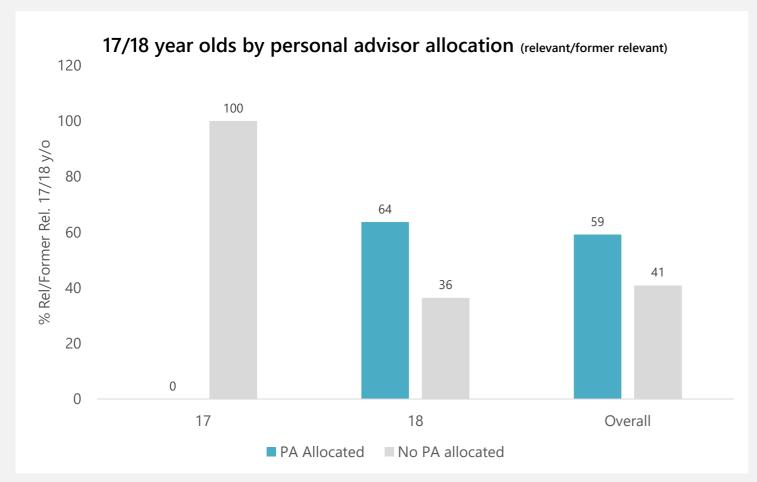
Snapshot 09/04/2024

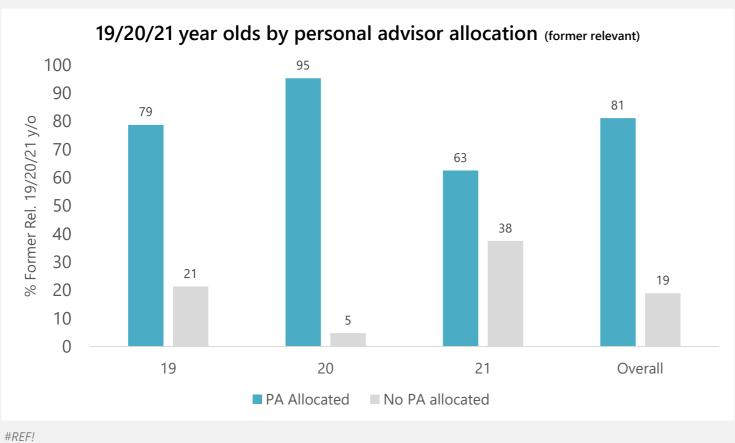


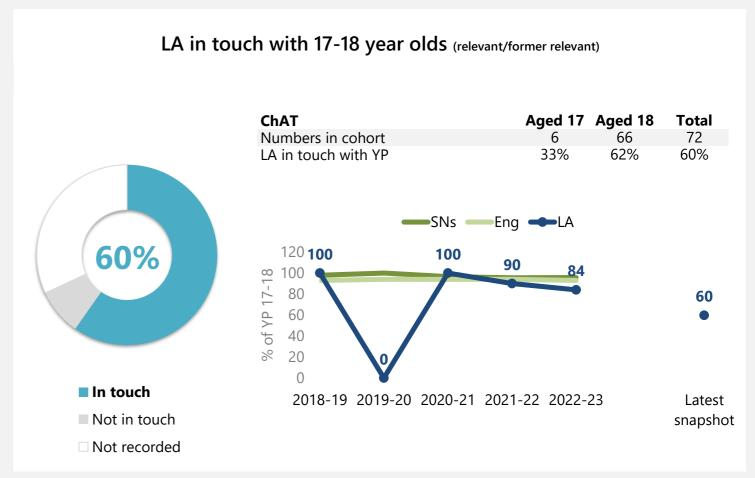


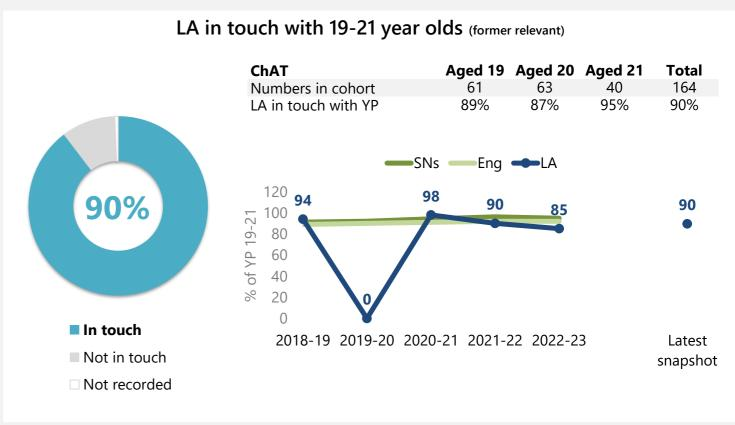
Snapshot 09/04/2024

Care leavers PA allocation and in touch

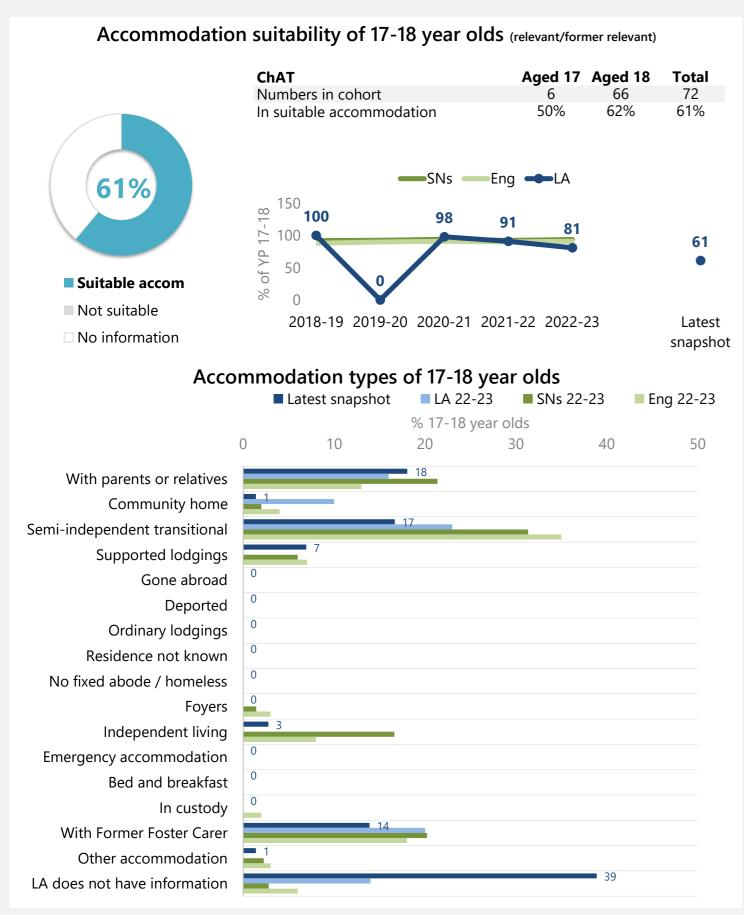


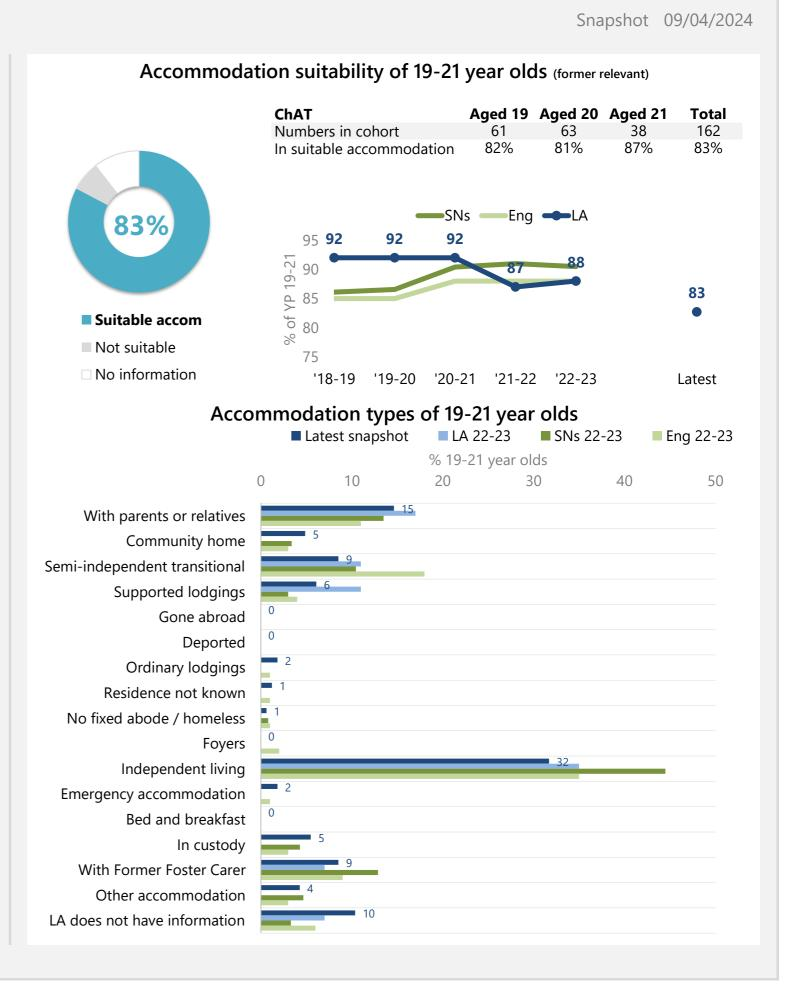






Care leavers accommodation suitability and type





Snapshot 09/04/2024

Care leavers activity (Education, Employment, or Training)

